

Danny Bossa explains How to Avoid Testosterone Injection Site Swelling or post injection lump or lumping on TRT. (delt shoulder or bump injection) Watch This Next: "Should You ASPIRATE.



OOO VISIT OUR SHOP **OOO**

Understanding Post-Injection Inflammation - Saint Luke's Health System

Understanding Post-Injection Inflammation

After any injection, swelling and irritation (inflammation) can occur at the site where the needle entered the skin. This is a reaction to the needle or to the medicine that was injected. Or it may be a reaction to both. The reaction may happen right away. Or it may start hours after the injection. In most cases, the reaction isn't serious and goes away on its own.

What causes post-injection inflammation?

The most common cause is the skin or the immune system's response to the needle or the medicine. Less common causes include an allergic reaction to the medicine. In rare cases, an infection at the injection site can occur.

Symptoms of post-injection inflammation

Symptoms at the injection site may include:

- · Sore when touched
- · Swelling
- · Itching
- · Pain
- · Redness
- · Warmth
- Rash

© Klames

Treatment for post-injection inflammation

Treatment depends on the cause and how bad the reaction is. Most post-injection inflammation is mild. It goes away on its own in a few hours or days. If treatment is needed, it may include:

- · Cold packs. These help reduce swelling, itching, and pain.
- · Over-the-counter pain medicines. These help reduce pain and inflammation.
- · Prescription medicine. These treat infection.

Possible complications of post-injection inflammation

Be alert for a reaction all over your body. This may cause symptoms such as a skin rash, severe itching, or raised red bumps called hives. This kind of reaction can be serious, especially if it affects breathing. If you or your child develops symptoms away from the injection site, call your healthcare provider right away for more instructions.

Page 1 of 2

Share on Pinterest Steroid injections may help severe symptoms. Synovial cysts are small, fluid-filled lumps that can form around joints. They usually develop on the facet joints of the lumbar .

Serious lump after injection | MESO-Rx Forum



Thank Dr. Susan Arnoult answered Family Medicine 27 years experience Probably ok: Is the lump at the site of the injection? Is so, then that can happen and will go away over time. It can take several weeks for the tendinitis to res. Read More Created for people with ongoing healthcare needs but benefits everyone. Learn how we can help





Many people can tolerate steroid injections with few side effects. The most common side effect of the treatment is temporary pain and swelling around the injection site. Some people may also experience some mild bruising or dimples around the area. Patients with chronic conditions such as diabetes or high

blood pressure may not be the best.

Complications of Joint, Tendon, and Muscle Injections

FIGURE 3 Basal joint or thumb carpometacarpal joint injection*



- 1. Clean the area with alcohol, chorhexidine, or iodine.
- Use ethyl chloride spray prior to injection to provide temporary injection site pain relief.
- 3. Palpate the metacarpal base.
- Perform a Grind test (see page 495) to help confirm the location of the CMC joint. Traction to the joint can be helpful to increase the joint space.
- Inject the thumb CMC joint with a mixture of lidocaine/steroid (TABLE 1²⁻⁴). The patient typically reports immediate improvement in the pain that prompted the visit.

*The clinician performing the injection should wear sterile gloves; this photo was taken without gloves to better demonstrate hand position.

Lipohypertrophy is a lump of thickened tissue that can develop in the subcutaneous fat layer. It can be common in people who regularly receive subcutaneous injections for certain health.

What To Expect After Lumbar Epidural Steroid Injection



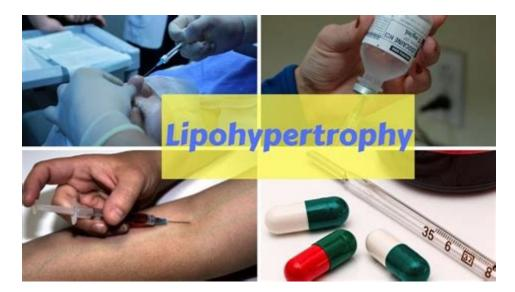
Lipohypertrophy is a lump of fatty tissue under your skin caused by repeated injections in the same place. It's common in people with diabetes. Lipohypertrophy can affect your body's ability to absorb insulin and cause serious complications. It's important to rotate injection or pump sites, inspect the skin and use a new needle for each injection.

Injection Site Reactions: How to Get Relief After a Shot - GoodRx



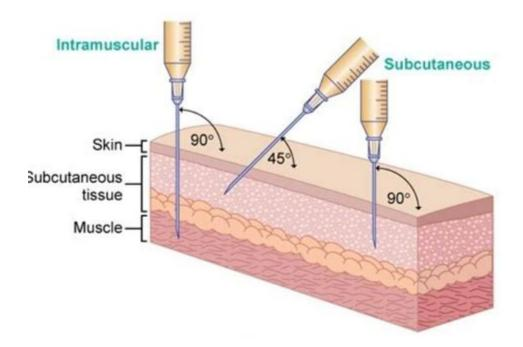
What causes post-injection inflammation? The most common cause is the skin or the immune system's response to the needle or the medicine. Less common causes include an allergic reaction to the medicine. In rare cases, an infection at the injection site can occur. Symptoms of post-injection inflammation

Lipohypertrophy: Symptoms, Causes, Treatment & Prevention



Every shot gave me a lump (not as bad as yours) I tried subq once upon a time and found that my limit per injection was about 0. 15mL MAX otherwise it was lump city no matter where I injected. I'm sure some other carrier medium might improve the situation but both MCT and GSO were just as bad.

Testosterone (Intramuscular Route, Subcutaneous Route . - Mayo Clinic




Tennis elbow. Shoulder rotator cuff disorders. Trigger points (very localised points of pain in the tissue around a muscle). Neuromas (small abnormal growths of nerve tissue, usually benign). Nerve compression - eg, carpal tunnel syndrome. Foot problems - eg, plantar fasciitis.

Steroid Injections: Uses, Types, and Side-Effects | Patient




Serious lump after injection | MESO-Rx Forum Anabolic Steroids Deca Durabolin Primobolan Depot Trenbolone Acetate hGH & Peptides Mod GRF 1-29 Anti-Estrogens See if anyone can help me out. I've been on Doc prescribed trt since Jan. I went ahead once I had my script and order from a reputable source on here for.

Lipohypertrophy: Causes, diagnosis, and treatment - Medical News Today



Medication Instructions I feel a lump under my skin after a subcutaneous injection. What should I do? Follow Patients may notice a small lump under their skin after a subcutaneous injection. This lump usually goes away on its own, but in some cases may persist for weeks or longer. What causes a lump after a subcutaneous injection?

Synovial cyst: Symptoms, causes, and treatment - Medical News Today



Check with your doctor right away if you have pain or tenderness in the upper stomach, pale stools, dark urine, loss of appetite, nausea, vomiting, or yellow eyes or skin. These could be symptoms of a serious liver problem. This medicine may cause swelling of the breasts (gynecomastia) and breast pain in some patients.

Lump after cortisone shot | HealthTap Online Doctor



mikejones New Member Join Date Apr 2007 Posts 4 Hard lump in glute for several days after injection ??? Guys. I've done a few cycles with no real serious problems with injections. This go around I get a hard lump at the injection site that lasts for several days after each injection. It's like a golf ball is stuck in my ass !!!

Steroid Injections: Purpose, Treatment, Side Effects - Healthline



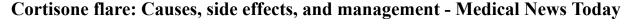
09-19-2015, 12:34 PM #1 yeahbuddy289 Knowledgeable Member Join Date Oct 2010 Location USA

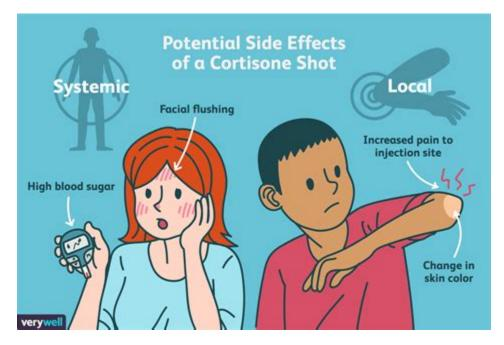
Posts 2,124 Injection site pain and hard lump Sorry to be posting another thread like this but I have done some searching and nothing I can find has seemed to help me or answer any questions.



How to Avoid Testosterone Injection Site Swelling or Lumps

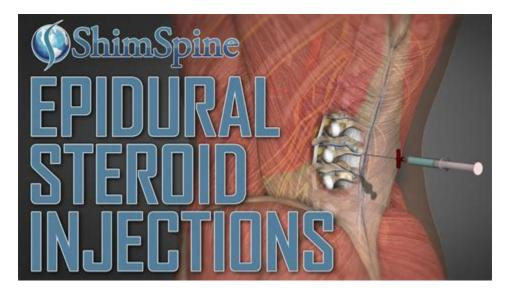
Some people may notice a flare-up of pain in the joint for the first 24 hours after receiving the injection, although this is rare. The discomfort can often be managed by taking.





Further, septic arthritis has been reported after intra-articular steroid injection 15. In a survey of 100 orthopedic surgeons, 100 rheumatologists, and 50 general practitioners in the United Kingdom, 24 respondents (12. 6%) had encountered septic arthritis after steroid injection of the knee (18 once, 3 twice, 2 three times, 1 several times).

Injection site pain and hard lump - Steroid



Injection site reactions can happen if something in the injection: Irritates your skin or tissues (irritant reactions) Causes your immune system to kick into high gear (immune-mediated reactions) Irritant reactions are more common after subcutaneous injections. They tend to develop quickly — usually within a couple of hours.



Is This Normal? Post-Injection Lump | MESO-Rx Forum

Treatment Duration Cortisone shots offer fast and lasting relief for many people with joint pain, but not everyone has a good experience. Some people have a reaction to a cortisone shot called a flare. Usually, the cortisone flare occurs within 24 to 48 hours of the shot and causes pain or inflammation around the injection site.

Injection Side Effects and When to Seek Medical Help - Verywell Health



Injection site reactions are common after vaccines or treatments delivered through a shot. These may include a little swelling, tenderness, pain, itching, or redness around the area where the injection was given. Typically, any minor discomfort goes away in one or two days.

Cortisone Flare: What to Expect - Healthline



The development of a nodule at the injection site is a known but rare adverse event following immunisation (AEFI). Nodules are defined as the presence of a palpable, firm, discrete or well-demarcated soft tissue lump at the site of immunisation in the absence of heat, erythema (redness) or signs of abscess. Nodules can occur following any vaccine.



Hard lump in glute for several days after injection - Steroid

Article • ADR • Nov 01, 2022 What To Expect After Lumbar Epidural Steroid Injection Living with chronic lower back pain can negatively impact so many areas of your life - from limiting you from favorite hobbies and activities to making it challenging to work and spend time with loved ones.

What To Expect After Steroid Injections: How Long Does Pain Relief Last .



lupus inflammatory bowel disease multiple sclerosis allergies They can also be used for joint and muscle conditions, such as: osteoarthritis gout bursitis tendinitis joint pain plantar fasciitis.

Injection site nodules - The Melbourne Vaccine Education Centre (MVEC)



Causes of a cortisone flare According to the Arthritis Foundation, cortisone flares are caused by the corticosteroids used in the shot. The corticosteroids in the injection are formulated as.

- <u>https://publiclab.org/notes/print/42765</u>
- https://publiclab.org/notes/print/42419
- <u>https://publiclab.org/notes/print/45579</u>